## CX25EV



## **MINI EXCAVATORS**



Electric miniexcavator
Rated engine power 25.0 kW
Peak engine power 32.0 kW
Operating weight with canopy 2220 kg
Operating weight with cab 2320 kg

# **SPECIFICATIONS**

## CX25FV

## **ENGINE**

Type	Internal Permanent Magnets (IPM)
Rated engine power (kW)_	25.0
Peak engine power (kW)	32.0
Supply	three-phase alternating current

### **SUPPLY**

Battery chemistry	lithium-ior
Gross capacity (kWh)	32.3
Nominal voltage of the system (V)	102
Autonomy according to the operating mode (h)	4 ÷ 8

## **CHARGING TIMES**

On-board charger 220V (h)	9
External three-phase	
rapid charge 380V (Optional) (h)	1,5 (80%) - 2,0 (100%)

### **SLEWING & TRAVEL SPEED**

Travelling speed	
(AUTO TWO SPEED) (km/h)_	1st: $0 \div 2.6 / 2^{nd}: 0 \div 4.0$
Slew speed (rpm)	10.5
,	

### **OPERATING MODES**

	ECO	STD	PWR
Max. rpm	2400	2600	2800

## **HYDRAULIC SYSTEM**

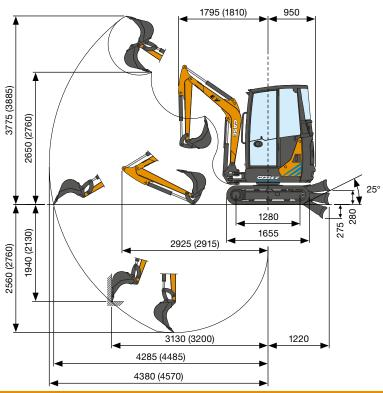
Control valve	Load Sensing Flow Sharing
Hydraulic system capacity (I)	25
Pump type	1 LS variable pump
Pump displacement (cm³)	18
Pump flow rate (I/min)	52
Max. circuit calibration pressure (I	oar) 210
Auxiliary system (max pressure):	
AUX 1 single or double effect (I/mi	n)50 - 220 bar
AUX 2 - optional (I/min)	13/8 - 220 bar
AUX 2 - optional (I/min)	50 - 220 bar

## **CONTROLS**

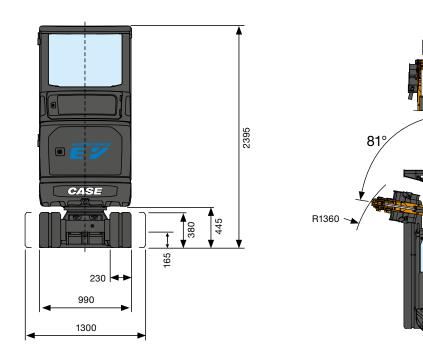
Boom, dipper stick,		
bucket and turret sv	ving	2 electro-proportional joysticks
Track movements		
(included counter ro	tation)	2 electro-proportional levers
Dozer blade		electro-proportional lever
Auxiliary system AU	X 1	
(single or double eff	ect)	electroproportional
		switch on right joystick
Boom swing	electropr	oportional switch on left joystick

## **WEIGHTS**

Transport weight with canopy (kg)	2090
Transport weight with cab (kg)	2190
Operating weight with canopy (kg)	2220
Operating weight with cab (kg)	2320



PERFORMANCE DATA		Std. Arm 1250 mm	Opt. Arm 1450 mm
Max. digging depth	mm	2560	2760
Max. dumping height	mm	2650	2760
Bucket breaking force	daN	16	00
Arm breaking force ISO 6015	daN	10	00
Traction force	daN	22	00
Ground bearing pressure with canopy (ABS roof)	kg/cm²	0.34	(0.35)
		200/	000



GENERAL DIMENSIONS		
Maximum width	mm	990 - 1300
Total height	mm	2395
Tracks width	mm	230
Rear rotation radius	mm	950
Digging arm length standard (optional)	mm	1250 (1450)
Rollers number (for each side)	n°	3

# LIFTING CAPACITY

# CX25EV

Opening arm from the rotation's center (m) Lifting capacity (kg) at 1.0 m height

LIFTING CAPACITY	2	3	Max
Frontal and lowered dozer blade	760*	480*	420*
Frontal and lifted dozer blade	760*	410	290
Lateral, open undercarriage	700	350	260

<sup>\*</sup> Indicates the hydraulic load limit.

The lifting capacity is based on the ISO 10567 and it does not exceed more than the 75% of static tipping load or more than the 87% of the hydraulic lifting capacity of the machine.

Standard dipper stick L = 1250 mm (Optional dipper stick L = 1450 mm)

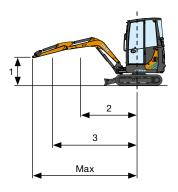
585

- 80

58°

R1650

450



#### STANDARD EQUIPMENT

- + Tiltable Cab/Canopy (ROPS/TOPS FOPS Level 1)
- + Windshield washer
- + Rear-view mirrors (left, right)
- + Fabric seat with Mechanical suspension (cab)
- + Vynil seat with Mechanical suspension (canopy)
- + Standard arm
- Boom Lift cylinder and dozer blade cylinder protection
- + Standard counterweight

- + Travel alarm
- + Electro-Hydraulic joysticks
- + Electronic display and controls
- + 3 pre-set control modes
- + Electronic flow setting for every movement and auxiliary circuits
- + 1st Auxiliary (AUX1) circuit with Electro-Hydraulic proportional control
- 2 speed travel with Automatic Shift Down (from 2<sup>nd</sup> to 1<sup>st</sup> gear if more traction is required) and Shift-up
- + On-board battery charger (220 VAC)

- + Rubber tracks
- + Standard Dozer Blade
- + Extendable undercarriage
- + Operator manual
- Ignition key, which opens every machine lock
- Standard LED working lights (boom)
- + Battery disconnect switch
- + Variable Volume Pump
- + Bio hydraulic oil and lubricants
- + CASE Sitewatch and SiteConnect

#### **OPTIONAL EQUIPMENT**

- + DAB Radio, Bluetooth, USB, Memory card SD/SDHC, Aux-in (cab only)
- + Long arm
- + 2<sup>nd</sup> Auxiliary (AUX2) circuit with Electro-Hydraulic proportional control and flow diverter from boom swing
- Grapple provision (AUX3 with flow diverter from bucket cylinder)
- + Direct Drainage to tank
- + Block valves on dozer blade cylinder
- + Object handling kit (block valves on boom and arm, lifting hook and load chart)
- Extra LED working lights (cab-front and cab-rear)
- + Portable fast charger (380 VAC)
- + Rotating beacon
- Hydraulic quick coupler provision (Single or Double Effect)
- + Mechanical and Hydraulic quick couplers
- + Buckets

#### CASE AFTERMARKET SOLUTIONS

- + Superior Protection grid (FOPS Level 2)
- + Front Protection grid (Level 2)
- + Arm cylinder and bucket cylinder protection
- + Vast variety of attachments
- Full range of Mechanical and Hydraulic quick couplers
- + Full range of Buckets

### **CNH Industrial**

Deutschland GmbH Case Baumaschinen Benzstr. 1-3 - D-74076 Heilbronn DEUTSCHLAND

### **CNH Industrial**

Maquinaria Spain, S.A. Avenida Aragón 402 28022 Madrid - ESPAÑA

### **CNH Industrial France, S.A.**

16-18 Rue des Rochettes 91150 Morigny-Champigny FRANCE

### **CNH Industrial Italia Spa**

Lungo Stura Lazio 19 10156, Torino ITALIA

### **CASE Construction Equipment**

Cranes Farm Rd Basildon - SS14 3AD UNITED KINGDOM

NOTE: Standard and optional fittings can vary according to the demands and specific regulations of each country. The illustrations may include optional rather than standard fittings - consult your Case dealer. Furthermore, CNH Industrial reserves the right to modify machine specifications without incurring any obligation relating to such changes.

Conforms to directive 2006/42/EC



The call is free from a land line. Check in advance with your Mobile Operator if you will be charged. Toll free number not available from all calling areas.